#### classical-guitar-lesson/)

(//lifein12keys.com/beginner-guitar-lesson-

strumming-and-accompaniment/)



**BEGINNER GUITAR LESSON – STRUMMING AN...** 

☆ (//lifein12keys.com/) > Blog (//lifein12keys.com) > (//lifein12keys.com/?p=4326)

In <u>Uncategorized (//lifein12keys.com/category/uncategorized/)</u> by Craig Smith / January 31, 2019 / <u>Leave a Comment (//lifein12keys.com/?p=4326#respond)</u>

This post may contain affiliate links. Please read my <u>disclaimer (//www.lifein12keys.com/disclaimer/)</u> for more info.

# **Guitar Modes**

Whenever I see guitar modes explained in lessons and other guitar blogs, there always seems to be one key point missing. *How they overlap each other*. When discussing how to use guitar modes, it's really important to understand how they fall across the fretboard in any given key. To further illustrate this point, I received an email from Randal, an email subscriber who had just purchased my book <u>The 7 Day Practice Routine For Guitarists</u>

<u>(//lifein12keys.com/guitar-practice-routine-book/)</u>. Randal said his guitar teacher had shown him modal scales in the old style block forms and wondered why I taught them as 3-note-per-string-shapes.

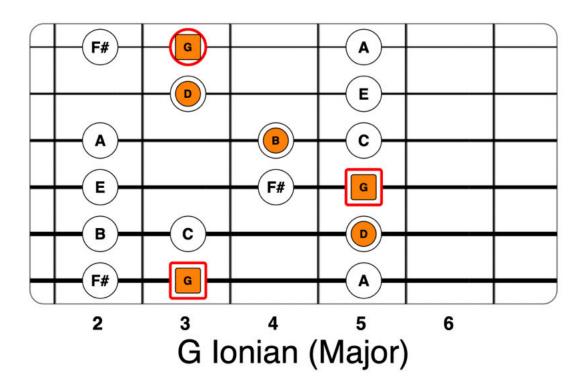
If you're completely new to modes and want to see how they are constructed from scratch, check out my Intro to Guitar Modal Scales Lesson and workout. (//lifein12keys.com/7-day-guitar-practice-routine-part-2-tuesday/) In This Lesson:

- Block shapes with Chord Forms.
- Block shapes vs. 3 Note-Per-String Guitar Mode Shapes.
- The Modal Overlap.
- Using GuitarLayer Software for this lesson.
- Up one scale, down the next.

## Old-School Block-Style Guitar Mode Shapes

Before we get into the bigger shapes, it's worth mentioning that these block shapes are perfectly fine and useful guitar mode shapes. In fact, I believe there is some benefit to learning both. Let's look at the old-school block style modal shapes in order in the key of G Major (G A B C D E F# G).

The squared notes indicate the root of each scale:

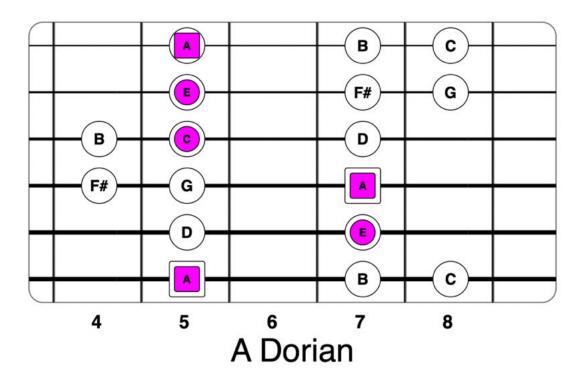


The thing I like about these shapes is that you can clearly see the **chord form** for each within the block shape.

This is handy, as it allows you to get both under you fingers right away.

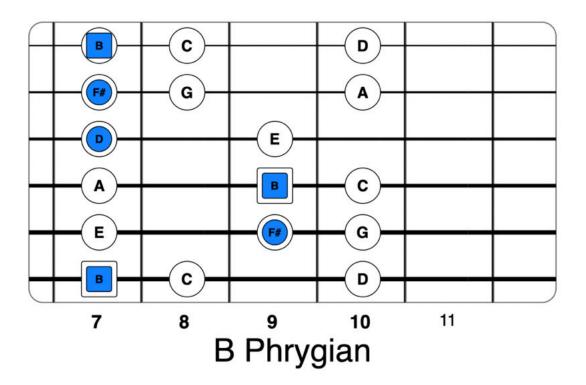
G Major Chord form highlighted in ORANGE

Remember that Ionian is just another name for a plain old **Major Scale**.



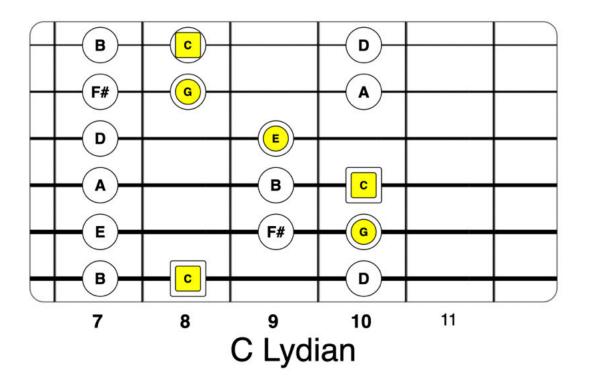
#### The 2nd degree A, includes a minor chord form.

Dorian is a popular minor mode often used by Carlos Santana among others.



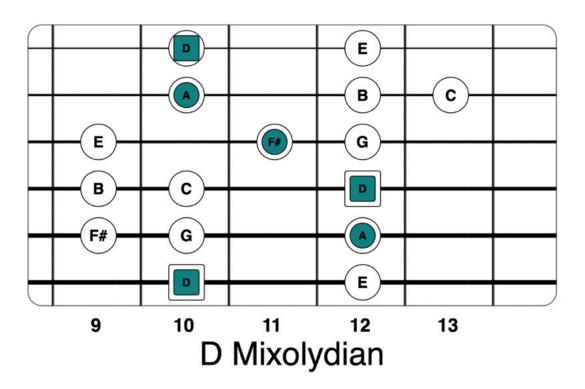
#### The 3rd degree, also a minor chord on the B root.

Phrygian is a cool sounding mode when you're trying to get a dark, almost Spanish sound.



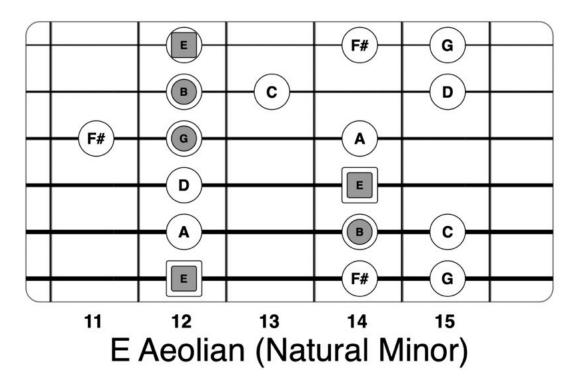
#### C Lydian with a C Major chord.

Lydian is a great mode that exploits the b5 (#11) sound and is widely used by guitarists such as Steve Vai and Joe Satriani.



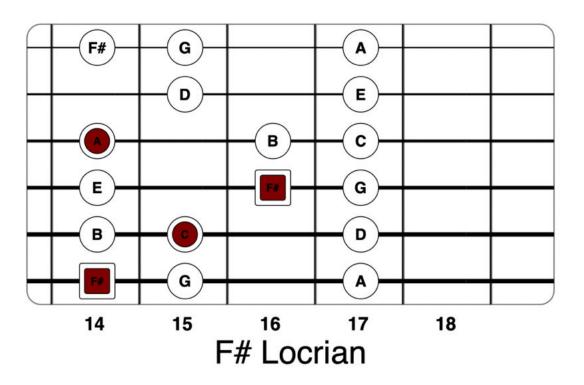
#### D Mixolydian with a D Major chord.

Mixolydian works great over dominant 7th and 9ths. Try this scale over a D7 or D9 chord or backing track.



#### E Aeolian, a.k.a., the E Natural Minor scale and chord.

The natural minor scale works great over any minor type chord and any time you want to take some of the "happy" out of your solos.



#### F# Locrian and the diminished chord.

Having both a flatted 3rd, 5th and 7th makes for a very exotic and dark sound.

#### Want to print this lesson out for later?

#### Get a full PDF mini-book for FREE of this lesson (and lots of others) in the Guitar Printables area.

Your first name

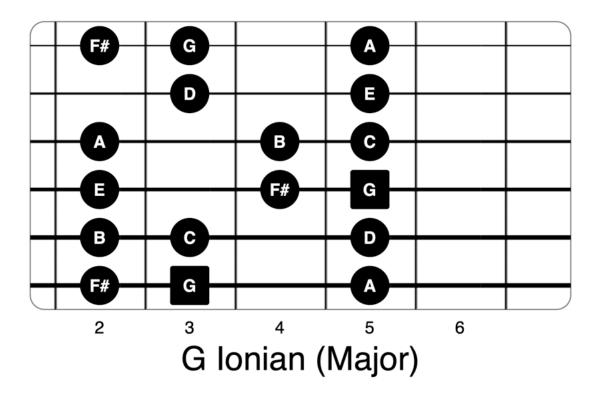
Your email address

**Download Free Lesson** 

Powered By ConvertKit (https://mbsy.co/convertkit/41731076)

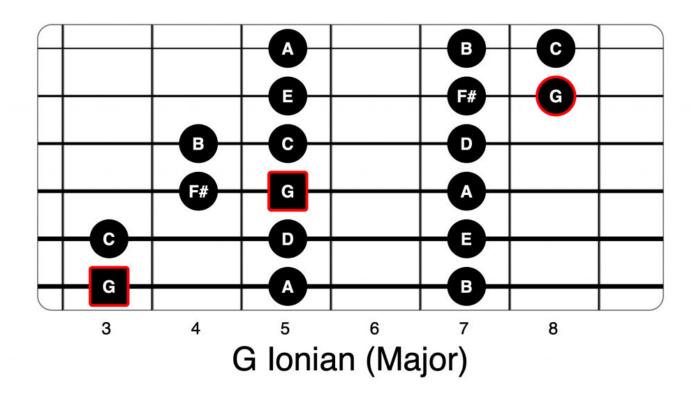
## Block Shapes vs. 3 Note-Per-String Guitar Mode Shapes

Let's take a look at the difference between conventional block shapes and more modern shapes using the *G Major* or *G Ionian* Mode:



In this common block form, we get all of the notes in the G Major scale twice up to the high A on the 5th fret, E string.

Now let's take a look at the same G Ionian scale mapped out for **3 notes on each string**:



Lots more fretboard coverage right? You bet! Not only that, but you get a much easier to memorize symmetrical shape that includes a few extra high notes on the high E string. Don't be afraid of those 5 fret stretches. They will feel comfortable in no time with a little practice.

## It came from the 80's....

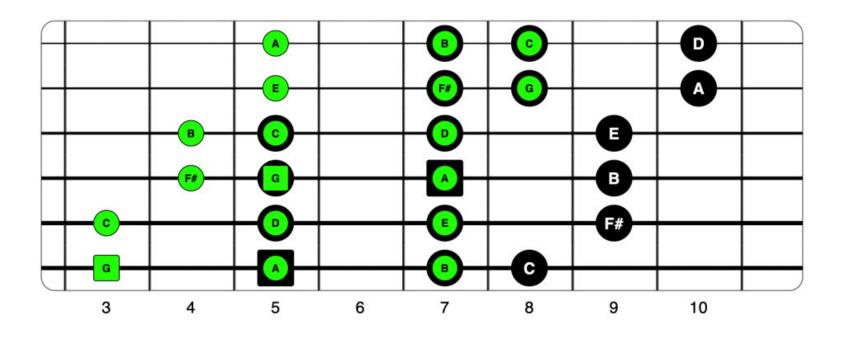
...well, maybe not, but it certainly became a *thing* in the 1980's post Van Halen era guitar boom. What a boom it was too! Sure guys like AI Di Meola and John Mc Laughlin and other Jazz and Classical guitarists had been using shapes like these for years. It just didn't really catch on in the mainstream... and certainly not Rock guitar, until the *early 1980's*. Van Halen along with Randy Rhoads and later Yngwie Malmsteen, ushered forth a new revolution in Rock and Metal guitar pedagogy. Suddenly everyone was getting *really*, *really good*. They also were all using some form of a *3-note-per string scale* to achieve a higher level of speed and technique than heard previously.

That's not to say, it's all about speed. *Certainly not*. Good technique and fretboard knowledge can be a means to an end regardless of whether you want to play "fast" or not. While 3-note-per-string scale shapes certainly make it easier to play faster, they also just cover more of the fretboard and overlap in a way that's **visually easier to digest**.

Let's take a look at why that is.

## The Guitar Mode Overlap

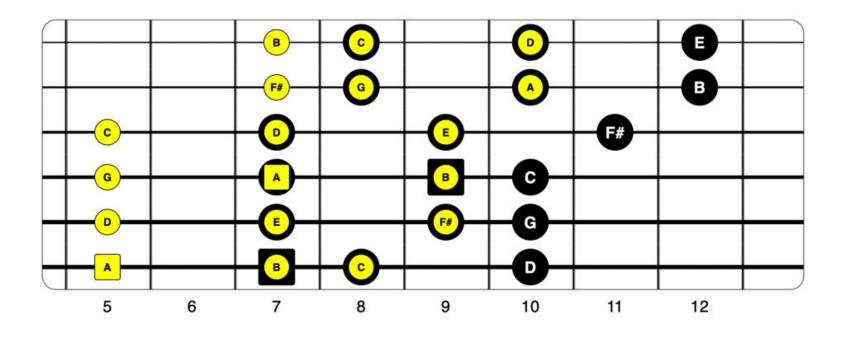
Take a look at this 3-note-per-string G Ionian shape with the adjacent A Dorian mode overlapped:



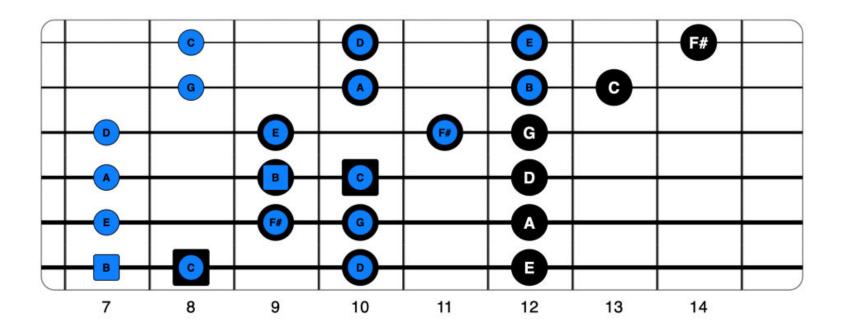
#### G Ionian (green) with A Dorian (black).

There are a few interesting and useful patterns to remember (*with these shapes*) to help you get the whole neck memorized in a key.

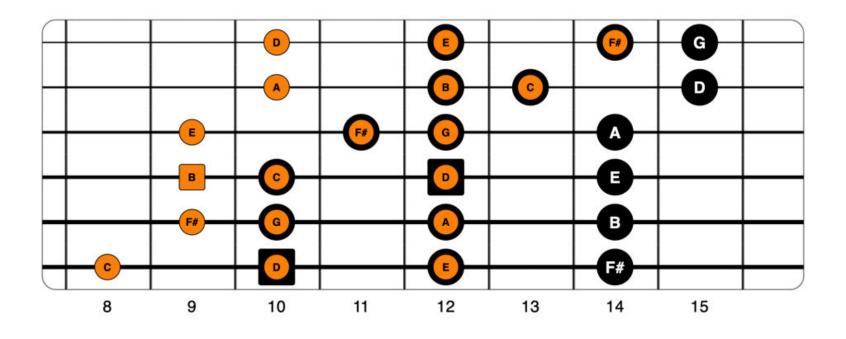
- There are always 3 notes on each string.
- The next mode always starts on the second note of whatever mode you started with. In this case the "A" note.
- You'll always get the first 2 notes of an adjacent mode from the LAST 2 notes of the mode before it.
- The first 6 notes on the low strings show up again as the same shape in the next mode's middle string set.
- The 6 notes on the middle strings show up in the NEXT mode's 2 highest string set.



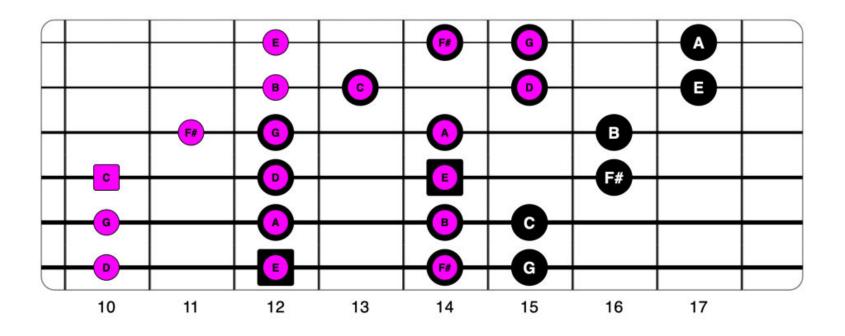
A Dorian (yellow) and B Phrygian (Black) overlap in the same way!



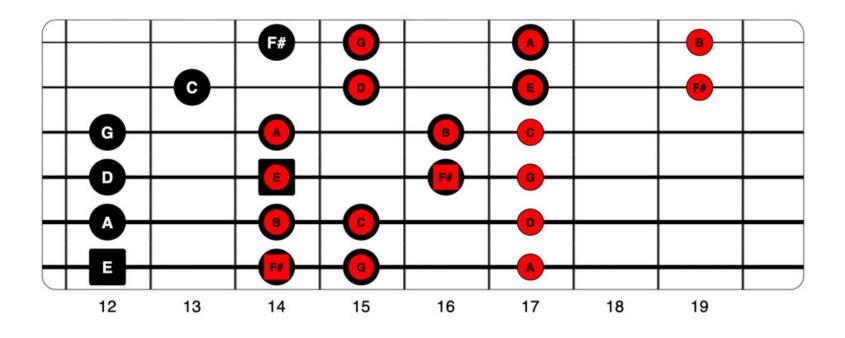
B Phrygian (Blue) and C Lydian (Black).



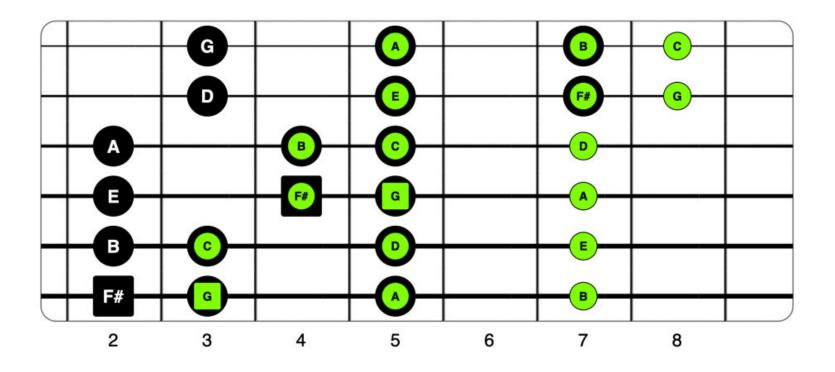
C Lydian (Orange) overlapped with D Mixolydian (Black).



D Mixolydian (pink) overlapped by E Aeolian (black).



E Aeolian (*Black*) overlapped by F# Locrian (*red*).



**F# Locrian (black) overlapping the G Ionian mode (green).** We're done! You've covered the entire neck in modal scales in the key of G Major (*E minor*).

Of course this works in every key and the overlapping works and looks the same regardless of what key you're playing in.



### THE 7 DAY PRACTICE ROUTINE FOR GUITARISTS



(//lifein12keys.com/guitar-practice-routine-book/)

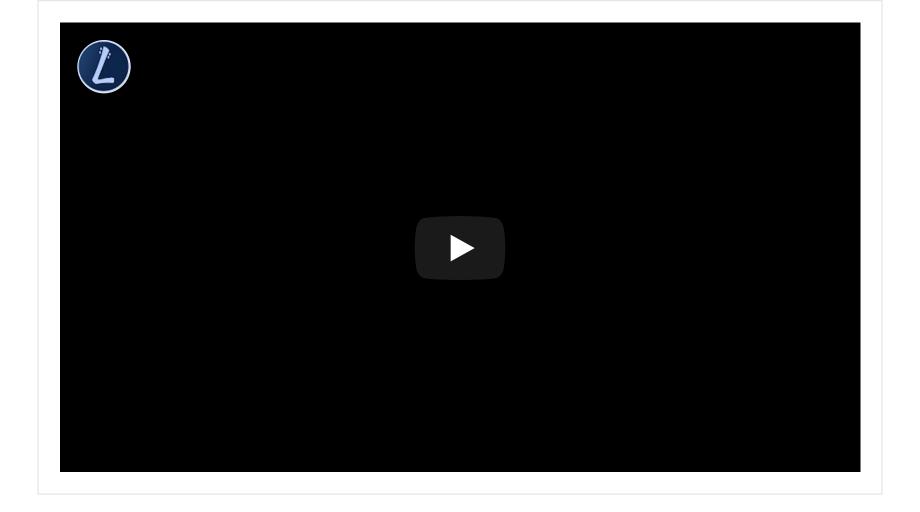
### Some Practice Tips:

- Practice the "up one, down the next" exercise below.
- Pick 2-3 chords from the block shapes above and create your own song or rhythm.
- If you can, record yourself. If not, grab an <u>E minor backing track (//youtu.be/ pm1MF2fzrM)</u> and use it for practice.
- Go through each pair of overlapping mode patterns and come up with a solo. Improvise!
- When you feel comfortable with one pair, move on to the next.

### **GuitarLayers Software**

I recently stumbled upon some amazing new software called <u>GuitarLayers</u>. (//www.guitarlayers.com) In fact, I used GuitarLayers for this entire lesson and plan to use it all over my next book! All of the above graphics.. every scale chart... created in GuitarLayers. Not only is this a handy tool for someone like me who writes, teaches and runs a website.. it is a fantastic learning tool for guitarists of any level.


You can dial up any chord, scale or arpeggio you can think of and configure and customize it using several different adjustable parameters in any key. **It is** *truly amazing***. Check out their cool demo video:** 



## **Guitar Mode Practice**

Lastly, let's take adjacent modal shapes and make a little exercise to help memorize them all over the neck.

- Starting in Ionian, play it ascending.
- After the last note, shift to the last note in the Dorian mode and continue descending.
- After the first note in Dorian, shift to the first note in Phrygian and do it again.
- Continue the patterns through all 7 modal scales.
- Sound confusing? Here it is below in TAB and standard notation.



12

10

9

12

10

8

#### I hope you enjoyed this lesson!

Until next time,

Craig

#### ABOUT THE AUTHOR

### **Craig Smith**

Craig Smith is a Professional Guitarist, Writer and Blogger in Sanford, Florida. After teaching and performing for over 25 years he started www.Lifein12Keys.com as an online outlet for his writing passion. An Educator at heart, Craig loves to teach people how to play Guitar and Blog. When he's not playing Guitar, Skateboarding or arguing with you about why Vinyl Records sound better than CDs, you may find him by the pool with his wife Celeste, 4 Chihuahuas and a drink.

### Leave a Comment

#### Logged in as Craig Smith (//lifein12keys.com/wp-admin/profile.php). Log out?

(//lifein12keys.com/wp-login.php?

action=logout&redirect\_to=https%3A%2F%2Flifein12keys.com%2F%3Fp%3D4326&\_wpnonce=

Your Comment \*

Submit



**Craig Smith** 

Hi, I'm Craig! I've been a Professional Guitarist and Teacher for over 25 years. My mission is to help you become the **best Guitarist** you can be.

### Emails Suck. Ours Don't.

Subscribe to get<u>FREE Guitar</u> <u>Printables</u> and the latest updates.

First Name

Your email address

Subscribe

We won't send you spam.

Unsubscribe at any time.

Powered By ConvertKit

(https://mbsy.co/convertkit/41731076)

#### LATEST POSTS

#### Lagrima – Complete Score and Classical Guitar Lesson (//lifein12keys.com/lagrimacomplete-score-and-classical-guitar-lesson/)

JANUARY 27, 2019

<u>Beginner Guitar Lesson – Strumming and Accompaniment (//lifein12keys.com/beginner-</u> <u>guitar-lesson-strumming-and-accompaniment/)</u>

JANUARY 24, 2019

## <u>10 Essential Guitar Scales for Beginners (//lifein12keys.com/10-essential-guitar-scales-for-beginners/)</u>

JANUARY 21, 2019


#### <u>Guitar Lesson – Pentatonic Scale Shapes, History and Use (//lifein12keys.com/guitar-</u>

#### lesson-pentatonic-scale-shapes-history-and-use/)

JANUARY 17, 2019

#### Guitar Goals 2019! (//lifein12keys.com/guitar-goals-2019/)

JANUARY 2, 2019



### THE 7 DAY PRACTICE ROUTINE FOR GUITARISTS

**Available Now!** 



(//lifein12keys.com/guitar-practice-routine-

<u>book/)</u>

#### CATEGORIES

Select Category

#### **RECENT COMMENTS**

Jami Taylor (//modernguitarapproach.com/) on Lagrima – Complete Score and Classical Guitar Lesson (//lifein12keys.com/lagrima-complete-score-and-classical-guitarlesson/#comment-734)

Craig Smith on Lagrima – Complete Score and Classical Guitar Lesson (//lifein12keys.com/lagrima-complete-score-and-classical-guitar-lesson/#comment-729)

Alex on Lagrima – Complete Score and Classical Guitar Lesson (//lifein12keys.com/lagrimacomplete-score-and-classical-guitar-lesson/#comment-728)

Steve on 10 Essential Guitar Scales for Beginners (//lifein12keys.com/10-essential-guitarscales-for-beginners/#comment-710)

Amira (//ASelfGuru.com) on Creating Legal Pages For Your Website (//lifein12keys.com/creating-legal-pages-for-your-website/#comment-671)



Welcome to Lifein12keys.com! We're happy you dropped by.

#### **Latest Article**

Lagrima – Complete Score and Classical Guitar Lesson

JANUARY 27, 2019

(//lifein12keys.com/lagrima-complete-score-and-classical-guitar-lesson/)

**Q** Search

LIFEIN12KEYS.COM IS A PARTICIPANT IN THE AMAZON SERVICES LLC ASSOCIATES PROGRAM, AN AFFILIATE ADVERTISING PROGRAM DESIGNED FOR SITES TO EARN AFFILIATE FEES OR COMMISSION BY ADVERTISING AND LINKING TO AMAZON.COM

<u>ABOUT (//LIFEIN12KEYS.COM/ABOUT/)</u> <u>CONTACT (//LIFEIN12KEYS.COM/CONTACT/)</u> <u>TERMS AND CONDITIONS (//LIFEIN12KEYS.COM/TERMS/)</u> <u>DISCLAIMER (//LIFEIN12KEYS.COM/DISCLAIMER/)</u> PRIVACY (//LIFEIN12KEYS.COM/PRIVACY/)

(//WWW.FACEBOOK.COM/LIFEIN12KEYS/) (//TWITTER.COM/LIFEIN12K) G (//PLUS.GOOGLE.COM/+CRAIGSMITH71) (//WWW.PINTEREST.COM/LIFEIN12KEYSCOM/)